You can't block it all. New sites come up all the time. New content is created all the time. It's a very profitable business, so you can't get rid of it. What you can do is limit how much gets in. There are three main areas you can affect. One affects every computer and smartphone connected to your home network, and the other two block content by the user logged into Google's services.

- 1. Change the name server on your wifi router
- 2. Set Google preferences to block "explicit" results
- 3. Set YouTube preferences to block "explicit" results

Item 1. Blocking (some) porn at the wifi router.

The Wifi router at your house sees every internet request from every device. If you can intercept those requests at the router, you can influence what comes into the house. Unfortunately there's not a universal system to identify or block offensive content, so we have to go with an imperfect solution that prevents us from getting to lots of things.

How the internet name service works:

When you type in <u>http://www.google.com</u>, your computer wants to connect to a computer at Google's data center.

The Internet uses numbers to identify each device - a unique number for every computer on the Internet. (an IP addresses, or TCP/IP address)

In order for you to get to the computer, the internet makes it simpler by letting you search by name rather than remember the number. Back in the day we used a thing

called a phone book to translate between people's names and their phone numbers. The Internet has an automatic system for that called DNS (Domain Name System.)

When you type in <u>http://www.google.com</u>, your web browser automatically sends a request to the DNS server to translate that to an IP address. This happens in the background - like magic.

What we're going to do is switch out the DNS server that our internet provider gives us with another server. That new DNS server looks at every request and compares the request against a list (a blacklist) of sites that have objectionable content. When the site matches one on the blacklist, it sends the user to a page that says "Oops. This site is blocked"

How your tablet or computer gets an IP address:

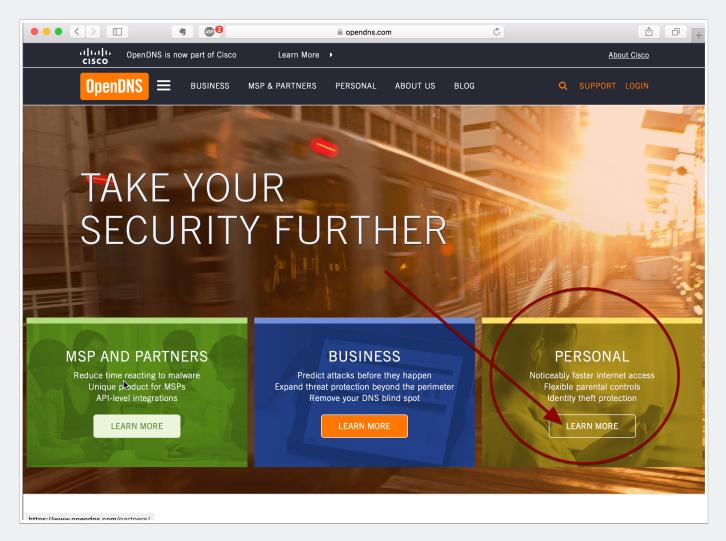
When you connect your device to WiFi, the WiFi router gives your device an IP address, and sends it some configuration information to tell it where to look up names. This is controlled through a service called Dynamic Host Configuration Protocol (DHCP)

To make the change that affects all the devices at your house, you'll need to configure your WiFi router to NOT use the DNS servers from your internet provider - but instead to use the DNS servers from the company that offers filtering services.

You'll make a change to the DHCP information that every device receives when it conencts to your WiFi router. (Specific instructions follow)

Configure home for openDNS

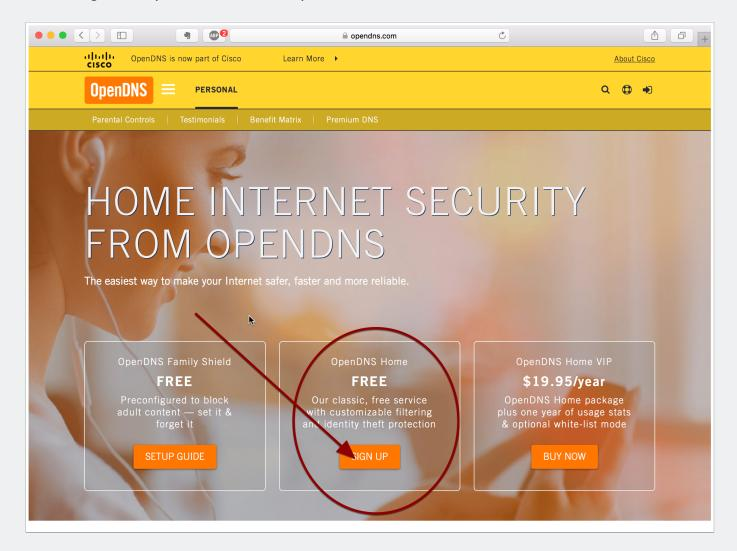
Go to http://OpenDNS.com and select "Personal"



Home Internet Security | OpenDNS

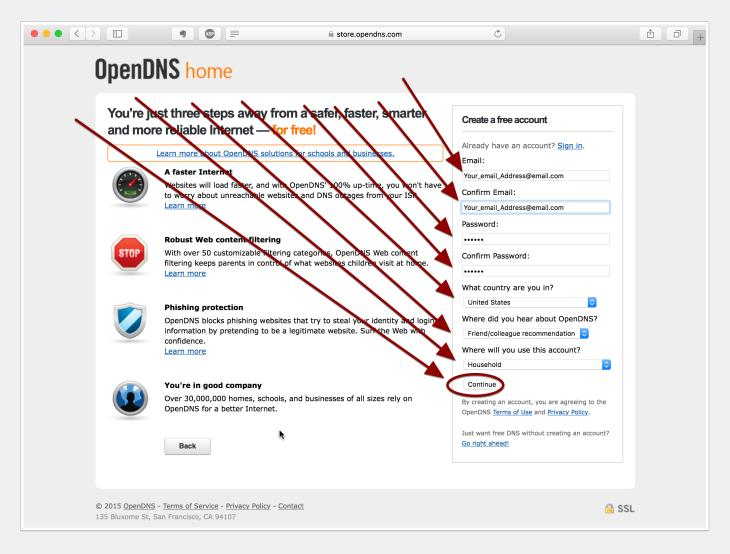
Select the "open DNS Home" option. This gives you all the benefits of "Family Shield" AND gives you the ability to add sites that your family needs to get access to.

In our case, the Hanes site was blocked, and I like Hanes undershirts. Since Hanes is under the "underwear" category, it's on the blacklist. There's a way to "white list" the site using the "Open DNS Home" option.



OpenDNS Store > Free Parental Controls Sign-Up

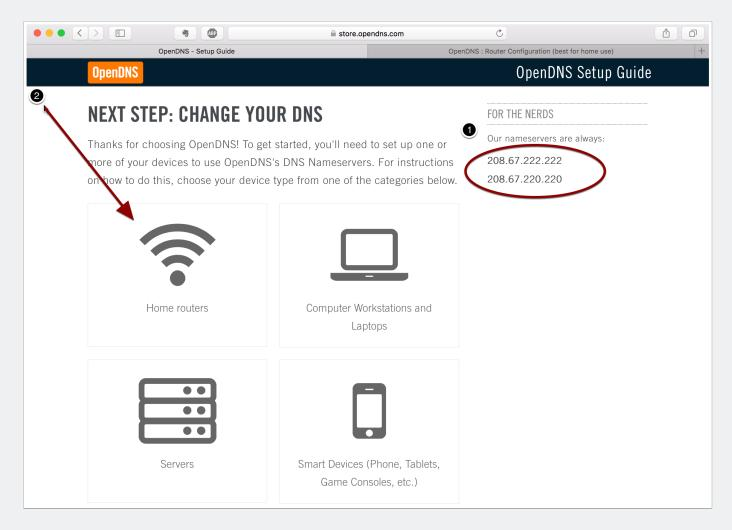
Fill in the details to create your account.



OpenDNS - Setup Guide

1. If you know how to connect to your router and change the DHCP settings, all you need to know is the DNS addresses.

2. If you don't know the nerdy details of your router, there's a database to help!

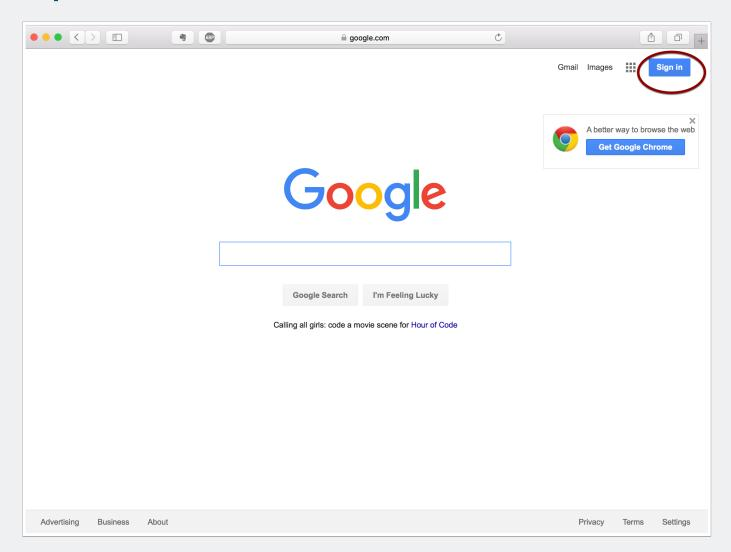


OpenDNS : Router Configuration (best for home use)

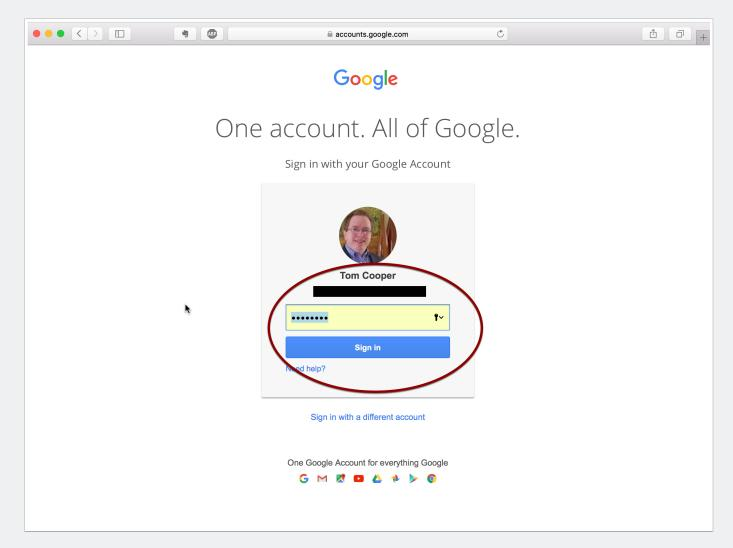
search for your router brand and model #, then follow the specific instructions for YOUR router.

		ABP		opendns.com	C	
	OpenDNS	- Setup Guide		OpenDNS : R	outer Configuration (best for home use)	+
Open	DNS / support	:	OpenDNS.com illi Dashboard Ome Forums submit a reque	Community CHECK YOUR EXISTING REQUEST	login 15	<u></u>
	ms / OpenDI t for home us		e Configuration / R	outer Configuration	Router Configuration (best for home use) How to configure common routers to use OpenDNS	
P	 Recent Buffalo Airstation W Eden Aug 24 	VZR-1750DHP /	WZR-1166DHP Configuration			
	D-Link DIR-890L AC Eden Sep 18	3200 Ultra Wi-	Fi Router			
	FamilyShield Route Patrick Colford June 23,		n Instructions			
	Generalized Router Alexander Harrison Marc		Instructions	h		
■	Special Case: Satel Alexander Harrison July		ughesNet, Etc)			
▲ 17	Special Case: AT&T Alexander Harrison May					
	3COM Router Confi Alexander Harrison June					

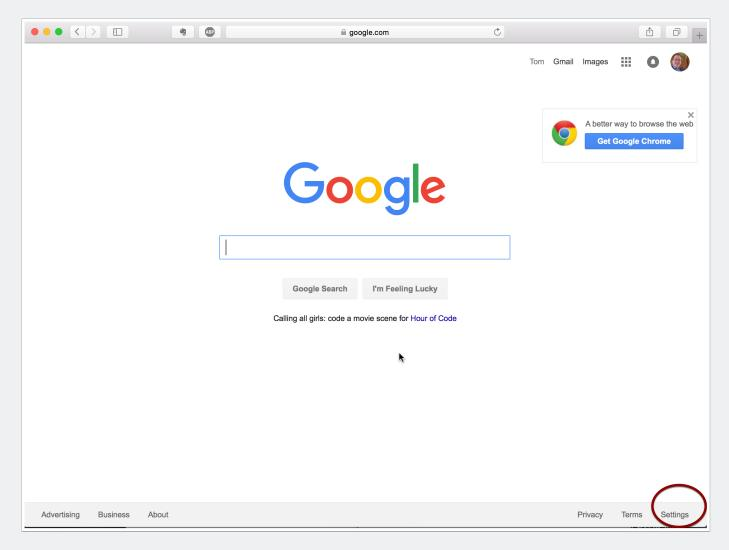
Now we need to change Google so that it blocks explicit content

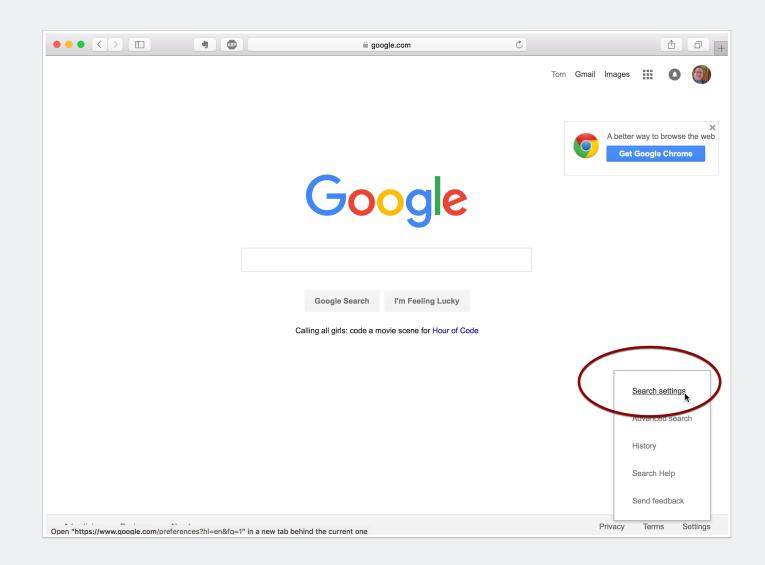


Sign in - Google Accounts



Google

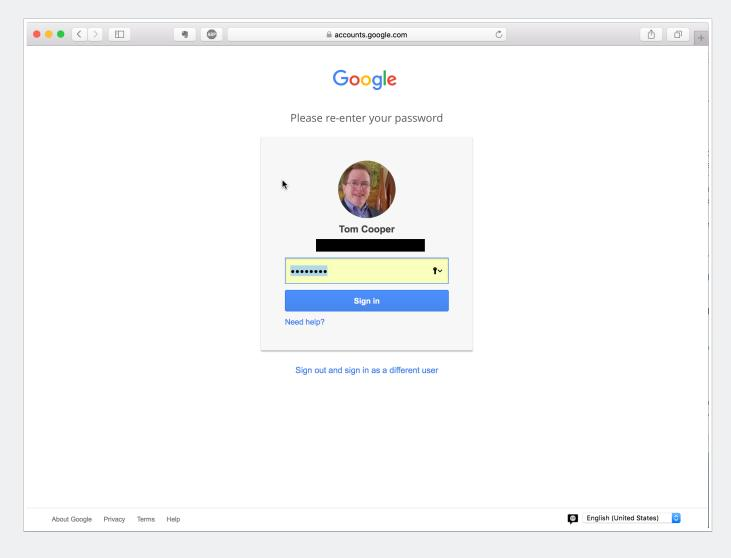




Search Settings

			Ċ	▲ □ +
Google				Tom 🏭 💽 🍘
Search Settings				
Search results Languages Help	SafeSearch filter isn't 100% ac	: inappropriate or explicit images from your Google S curate, but it helps you avoid most violent and adult k SafeSearch	Search results. The content.	
	Google Instant predictions When should we show you res Only when my computer is Instant is currently on for w Always show Instant results Never show Instant results.	fast enough. reb search. Manually change it below. s.		
	Results per page 10 20 30 40 50 Faster	Google Instant 100 Slower	shows 10 results.	
	 Private results Private results help find more resee. Use private results Do not use private results 	elevant content for you, including content and conne	ections that only you can	
	Where results open			

Sign in - Google Accounts



SafeSearch Filtering

				Ċ		≙	0 +
SafeSearch Filteri	ng				Tom	0	
	« Back to Search settin	gs					
	Lock SafeSearc	h					
	Locking SafeSearch sets preference. Strict filtering	SafeSearch to use strict f filters both explicit text ar	filtering and restricts the ability o nd explicit images from your sea	f users to change this rch results. Learn more			
	🚹 In Safari, you must cha	ange your browser preferenc	es to always accept cookies. Find c	put how			
	Lock SafeSearch Ca	ncel					

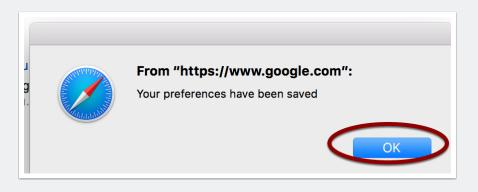
SafeSearch Filtering

$\bullet \bullet \bullet < > \square$		(google.com	C		≏	0 +
SafeSearch Filterin	ng				Tom	0	
<	« Back to Search setting						
	domains. This is probably becau preference. You can use the ver To indicate that SafeSearch is lo	locked ked on this domain, but we were use your browser is configured not ify option on the search settings pu- booked for searches from this brows on SafeSearch is not locked. enLe	to accept third party coo age to try again. er we've added colored	kies. Learn how to change this			
		Search: I the web C pages from the UK	earch Advanced Sector	Seatch are used			
	Web B Show options Free online games www.google.ce.uk/ig Play fun video gu Play Games - Free Online Games	mes on your Google homepage	Sponsored Link	(definition) with Safesearch on. (0.19 second Sponsor g <u>ames</u> A stunning massively multiplayer			
	Play over 3000 free online games! Includi sports games, shooting games, and mo Shooting - Bubble Sommer - Puzzle - Adv www.addictinggames.com/ - Cached - Si Games at Minicip.com - Play Free	ng arcade games, puzzle games, funny games, el New fixe games every day at initiar Games massive multiplayer games, action games, puzzl	se .	orities roliptaying named Aion 1 es enceta comien-ghylaion/ Free Games on Plan Planet Games, Puzzles, Stoies & More Explore the wold with Plan1 www.planplanet.org/freegameet/olida Play Free Games Al Pogo Play Over 100 Games Onine at Pogo Sign Up & Play For Free. Join Today			
	« Back to Search settings						
		ħ					

Search Settings

Search results	SafeSearch filters		
Languages Help	SafeSearch filter isn't 100% accurate, but	iate or explicit images from your Google Search results. The t it helps you avoid most violent and adult content.	
	Turn on SafeSearch.	eSearch	
	Google Instant predictions		
	When should we show you results as you		
	 Only when my computer is fast enoug Instant is currently on for web search. 		
	Always show Instant results.		
	Never show Instant results.		
	Results per page		
		Google Instant shows 10 results.	
	10 20 30 40 50 Faster	100 Slower	
	Private results		
	Private results help find more relevant cor see.	ntent for you, including content and connections that only you ca	IN
	Use private results		
	 Do not use private results 		
	Where results open		
	Open each selected result in a new bro	owser window.	
	Search history		
	When signed in, you can receive more rel You can turn off or edit your search histor	levant results and recommendations based on your search activy at any time.	ity.
		Save	ncel
		Saved settings are available whenever you s	ian in.

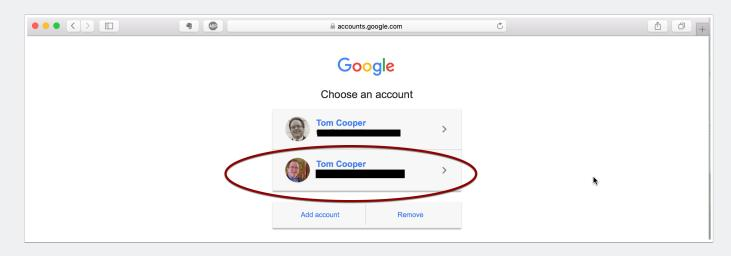
Settings are saved



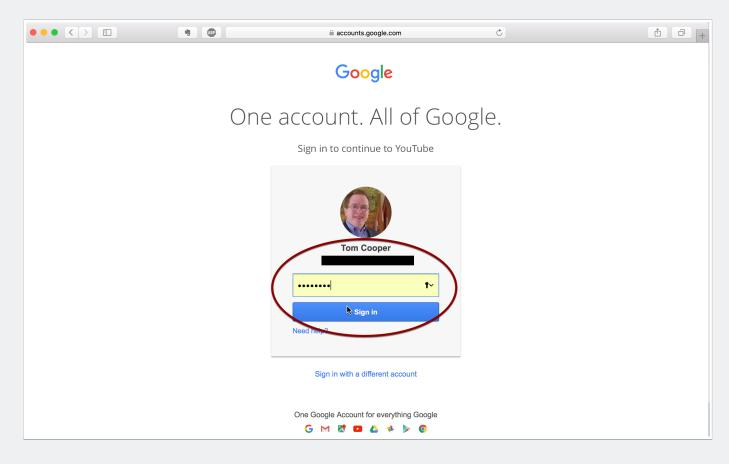
YouTube - change your settings to block explicit content

	•	a youtube.com	Ċ	Ê 0 +
= You Tube			Q	Uppoad Sign in
↑ Home				\smile
BEST OF YOUTUBE				
Popular on YouTube				
Music				
Sports	•			

Google Accounts



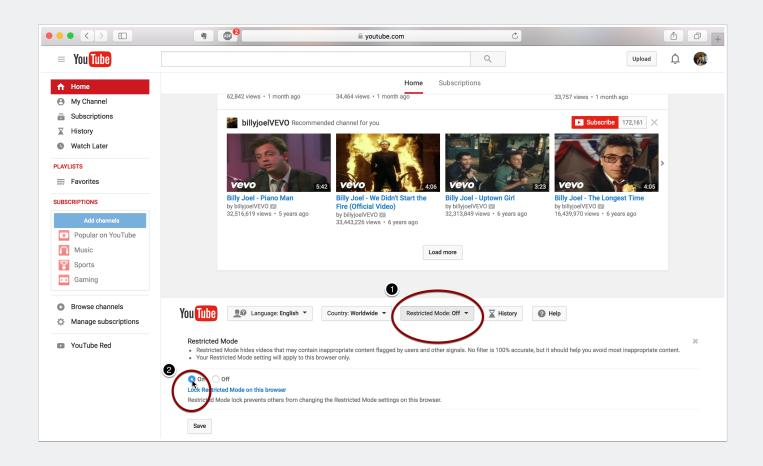
YouTube



YouTube Settings

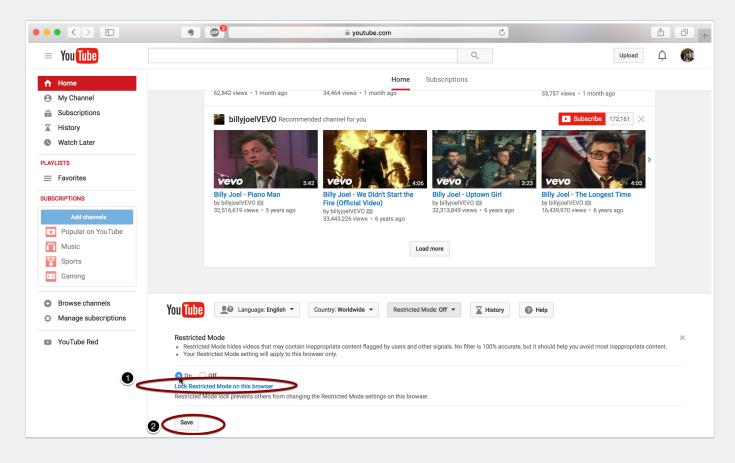
Why does YouTube think I love Billy Joel?

- 1. Click the restricted mode, then
- 2. select "Restricted mode on"



YouTube

- 1. I also recommend that you "lock restricted mode on this browser" and
- 2. Save your settings



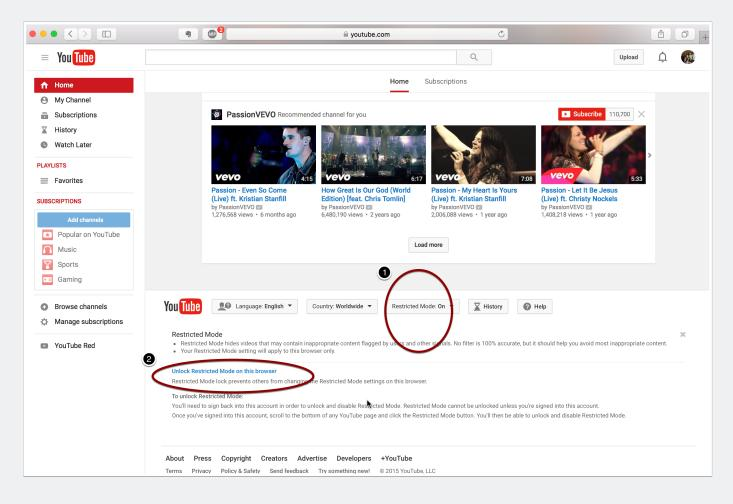
Sign in - Google Accounts

			accounts.google.com	Č	
			Google		
			Please re-enter your password		
			Tom Cooper Image: Constraint of the second secon		
			Sign in with a different account		
		N			
About Google Priva	icy Terms	s Help		(English (United States) ᅌ

YouTube

Check to see that

- 1. restricted mode is on and
- 2. is also locked



Your're done!